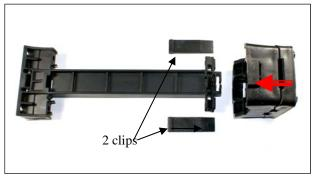

How to attach a Bi-Polar Tensioner, a Line Insulator, a Standard Tensioner to the Horseguard New Extender.


Extender +# 9bl tensioner +2 locking clips

Extender +# 8 insulator white, brown, green, black

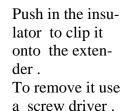
Extender + # 45V corner insulator +# 36N buckle +2 bolts & nuts

























To set the extender onto a T-Post you need straps #56B or wire ties 56T; on Wood post you need lagbolts#LB50
On metal post pop rivets or self taping screws or hose clamps #HC12
Onto T-PostGuard sleeve wood screws.#8X.